

The TC0380F flange (or hub) fits the popular 1,3L Fiat Multijet engine, used in various Alfa Romeo's, Chevrolet's, Citroen's, Ford's, Opel's/Vauxhall's, Peugeot's and Suzuki's; the same vehicles as the TC0380FK/TC0381FK timing

from BG Automotive

Crankshaft seal installation

During the installation of the timing chain kit TC0380FK/TC0381FK, it is highly recommended that the Crankshaft oil seal OS8321 is replaced. Always use the correct removal and installation tool; never remove the seal out by its O/D (Outer Diameter): this could damage the outer seal interface and inhibit its function.




Technical note

Before installing the new seal examine the timing cover oil pump centralisation pegs for wear (as illustrated 1.1). If the pegs display uneven wear, the cover that includes the oil pump should be replaced with LP0968/LP0969. Examine the crankshaft flange seal and pump drive interfaces for wear (as illustrated 1.2) if wear is evident: replace with TC0380F Flange.


Timing cover installation

During installation of the timing cover, it is recommended that the cover centralisation tool (EN-46775) is used prior to seal replacement. Use the (EN-46775) tool to centralise the cover before tightening the timing cover bolts to the manufacturer's specification. Use the flange to align the seal in the housing (illustrated 1.3). Remove the flange and reuse the (EN-46775) tool to install the seal to its correct position, reinstall the flange and then tighten to manufacturer's specification.


LP0968/LP0969



Illustrated 1.1



Illustrated 1.2





BGA products are to be replaced by an experienced automotive installer. This information is to be used as reference only. Always seek manufacturer specification.

For more information, call +44 (0) 1793 491 777

/BGAUTOMOTIVEUK

